

0.5 cc/min to 4 liters/min

SPECIFICATIONS

Flow Range Accuracy (at 30 cP)	0.5 cc/min to 4 liters/min ± 0.3% of reading over a 100:1 range, or ± 2mV (or 4μA), whichever is greater	0
Maximum Operating Pressure	6000 psi (414 bar)	
Weight	1.1 kg	
Recommended Filtration	10 micron	E. I.
Port Size(s)	1/8" NPT or #4 SAE or Manifold Mount	ALCON .
Fluids	Most non-aqueous, hydrocarbon based fluids	

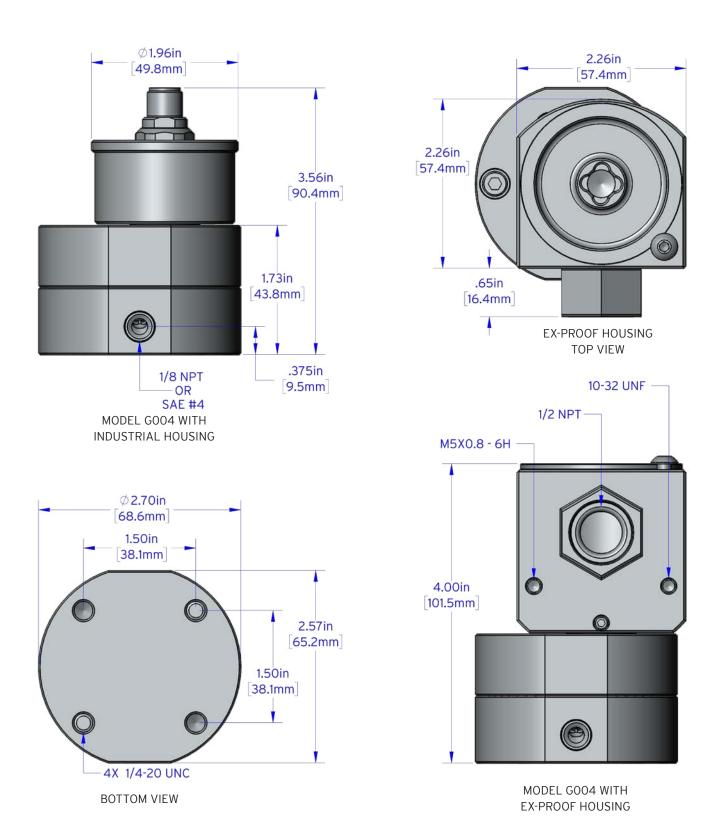
MATERIALS OF CONSTRUCTION

External	Stainless Steel, type 303; Fluoropolymer coated bolts; MoS2 lubricant
Wetted	Stainless Steel, type 303, 440C, 17-4; Nickel plated SmCo magnet
O-Rings	Standard: Viton® Optional: Teflon®, Perfluoroelastomer

ANALOG TRANSMITTER

Output Signal	Any range of \pm 10V or \pm 20mA Linearized and damped with anti-dither protection.
Power Supply Requirements	Two Models: 12Vdc @ 90 mA, 24Vdc @ 45 mA
Ambient Operational Range	-40°C to 80°C, Single piece – Two piece to 110°C
Metered Liquid Temp Range (based on 20° ambient)	-40°C to 90°C, Standard model -40°C to 155°C, Two piece high temperature model -40°C to 225°C, Two piece, ultra high temperature model
Compliance	CE Certified, Ex-proof version available with ATEX/IECEx II 2 G Ex db IIB Tx Gb as well as UL, cUL certification for Class 1, Division 1, Groups C and D, Tx

DIMENSIONS (Not to scale)

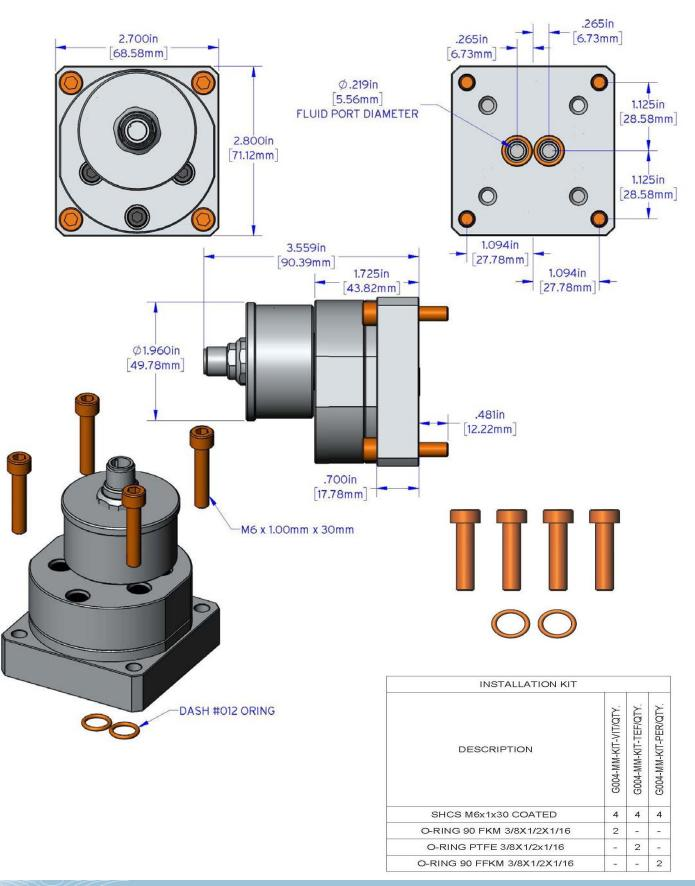


Max Machinery, Inc. 33A Healdsburg Avenue

maxmachinery.cor **T** +1 707.433.266

G004A-SPEC-REV2024 ©2008-2024

DIMENSIONS (Not to scale) - Manifold Specifications

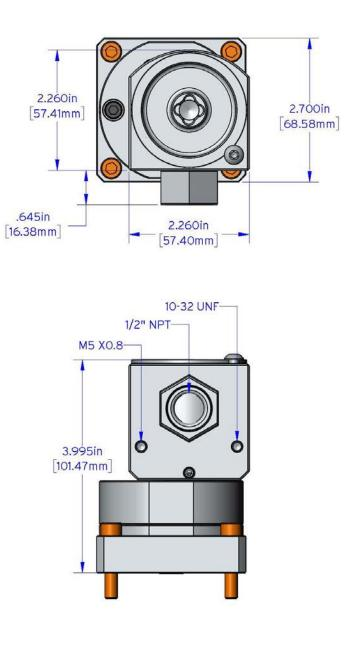


Max Machinery, Inc. 33A Healdsburg Avenue

maxmachinery.con **T** +1 707.433.2662

3004A-SPEC-REV2024 2008-2024

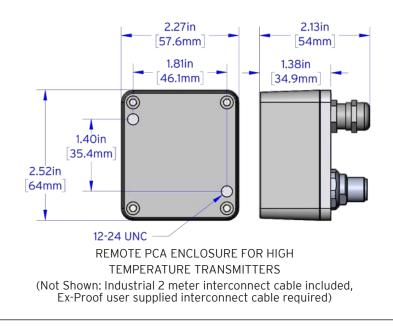
DIMENSIONS (Not to scale) - Manifold Specifications



Max Machinery, Inc. 33A Healdsburg Avenue Healdsburg, CA 95448

maxmachinery.con **T** +1 707.433.2667 G004A-SPEC-REV2024 ©2008-2024

DIMENSIONS (Not to scale)



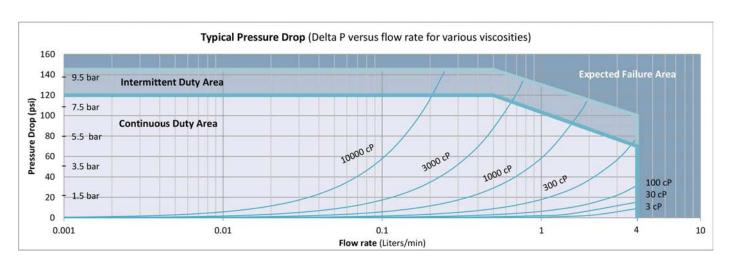
CONNECTIVITY

ELECTRICAL CONNECTION - ANALOG TRANSMITTERS

4 3 5		Turck® Connector	
1 2	PCA Label	Pin #	Mating Cable Wire Color
Power *	V+	1	Brown
Common	Com	4	Black
Signal Output (+)	Sig	5	Grey
Signal Output (–)	Ret	2	White
Case Ground	Case	3	Blue

* Please specify 12Vdc or 24Vdc operation

PRESSURE DROP GRAPH

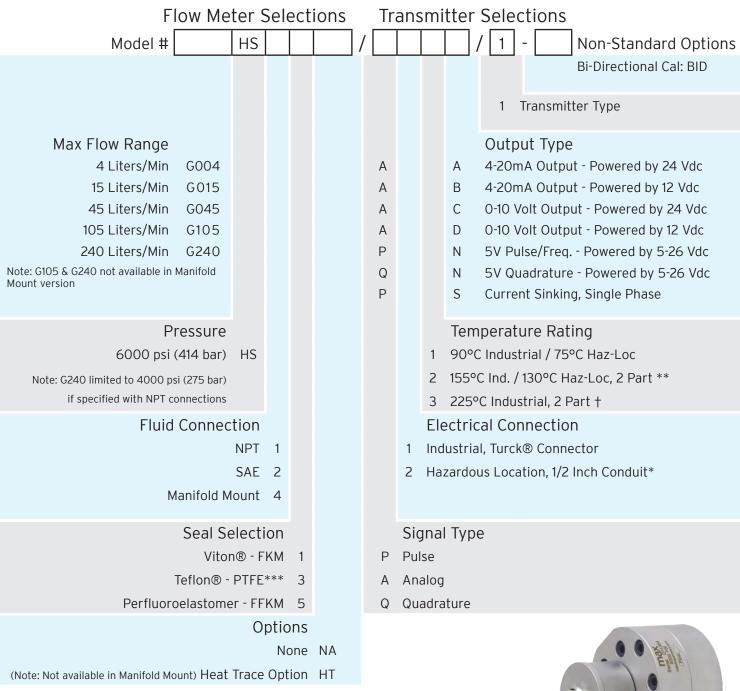


Max Machinery, Inc. 33A Healdsburg Avenue

maxmachinery.com **T** +1 707.433.2662 6004A-SPEC-REV2024 02008-2024



Positive Displacement Flow Meters Gear Type, G-Series



See temp chart in product manual.

Receiver portion of 2 part transmitters are not rated Ex-Proof, consult factory.

*** Teflon® not used above 90°C for this high pressure rated product.

+ Not available for hazardous location use. (Exceeds 130°C temp. limit.) Product includes single directional calibration, bi-directional calibrations for analog and quadrature devices are optional.

Model G015